





New Features



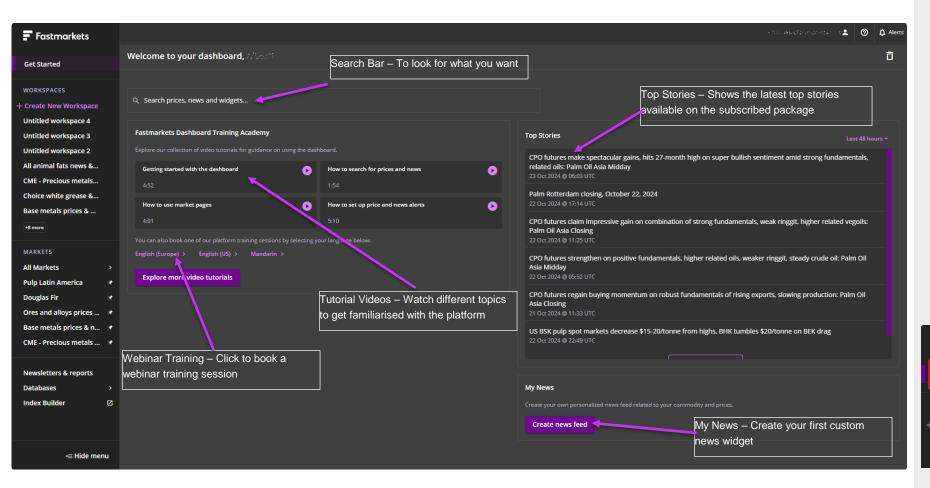
THIS RELEASE OF THE FASTMARKETS PLAFORM INCLUDES NEW FUNCTIONALITY AND FEATURES INCLUDING:

- **O1 Get Started** New onboarding experience
- **102** Feed Grains Fundamentals Forecasts New corn future forecast
- **13** Fastmarkets/USDA Corn Balance Sheet Key corn market data
- O4 Corn Fundamental Charts Key market data for corn industry
- **Global Corrugated Converter Database** New feature on global corrugated facilities, providing detailed information on products, capacities, equipment, and more

Get Started – New Onboarding Experience

INTRODUCING THE NEW GETTING STARTED PAGE

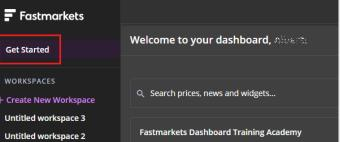
The new landing page is designed to help a brand new user find material to get started on the platform. For existing users it's a chance to refresh, learn something new, or sign up for future training sessions.





How to access:

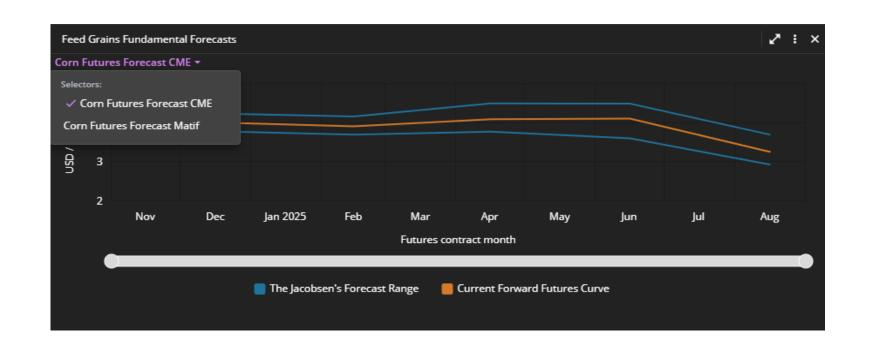
For new users logging in for the first time or without an active workspace the page will become the new landing page. For users with an active workspace upon login you will be taken to your current workspace, you can access the page by clicking "Get Started" from the menu.



Feed Grains Fundamentals Forecasts

NEW FUTURE FORECAST FOR GRAIN SHORT-TERM FORECAST SUBSCRIBER


Core fundamental forecasts include future forecasts sourced from CME, Matif and the Jacobsen's.





How to access

Pre-configured widgets> Feed
 Grains Fundamentals Forecasts



Fastmarkets/USDA Corn Balance Sheet

NEW MARKET DATA FOR GRAIN SHORT-TERM FORECAST SUBSCRIBER


Corn balance sheets feature data from both Fastmarkets and USDA. These comprehensive balance sheets cover five key markets globally and provide estimates of the volume of physical assets in the agriculture sector over time.

Fastmarkets/USDA Corn Balance Sheet Forecast Comparisons						.≱ i ×
Source: USDA / The Jacobsen (thousand metric tonnes)						
Corn - European (EU-27+UK) ▼						
Selectors: V Corn - European (EU-27+UK) Corn - United States	23/24 Union USDA	Change from September	2023/24 European Union Corn Fastmarkets	2024/25 European Union Corn USDA	Change from September_2)	2024/25 European Union Corn Fastmarkets
Corn - Argentina						
Corn - Brazil	,224	0	8,382.7	8,600	0	8,613.6
Corn - China	,029	0	8,029	7,481	0	8,321.2
Production	61,452	0	62,708.7	59,000	0	60,500
Imports	19,500	0	19,075.2	19,000	0	20,000
Total Supply	88,981	0	89,812.9	85,481	0	88,821.2
Feed and Residual	57,300	0	59,980.2	55,500	0	56,469.1



How to access

Pre-configured widgets >
Fastmarkets/USDA Corn Balance
Sheet Forecast Comparisons



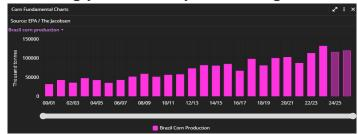
Corn Fundamental Charts

NEW MARKET DATA FOR GRAIN SHORT-TERM FORECAST SUBSCRIBER

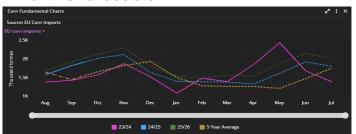
Present corn market data in key global markets

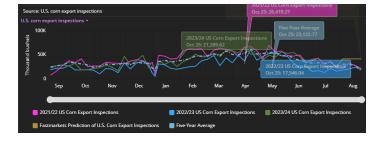
- The corn production data includes historical information starting from the year 2000, along with rolling forecasts for the subsequent two years.
- The U.S corn export inspections features historical data of the most recent three market years, a five-year average and the Fastmarkets predictions.
- The corn exports covers four key markets, providing historical data and forecasts for the previous, current, and next market years, along with a five-year average.

• The corn import covers four key markets. It features historical data from the three most recent marketing year, a five-year average and rolling 14 months forecasts.





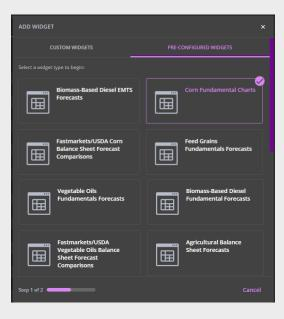






How to access

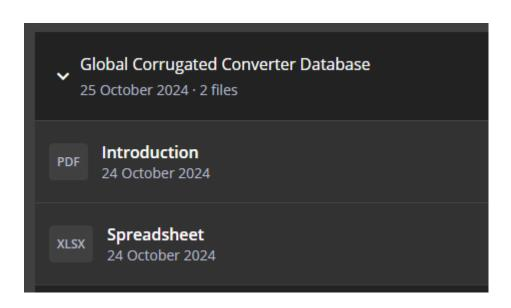
 Pre-configured widgets > Corn Fundamental Charts



Global Corrugated Converter Database

NEW FOR PAPER PACKAGING LONG-TERM FORECAST SUBSCRIBER

Global Corrugated Converter Database is a comprehensive data set on corrugated facilities worldwide. It includes data for facilities located in five major world regions and 112 countries. Key data elements in a corrugated database include: a) Facility Information: Location (address, city, state, country), Plant type (corrugator plants, sheet feeders, sheet plants), Product/manufacturing information (types of corrugated products manufactured, plant configuration integrated or independent) b) Corrugator Data: Capacity (annual production capacity), Machine specifications (make, width, speed, technical age); c) Converting Equipment: Types of converting equipment (Printing, Die Cutting, Gluing, Folding); d) Certifications.





How to access

Newsletters & reports > Capacity Reports



FURTHER HELP



IF AFTER READING THESE INSTRUCTIONS YOU HAVE FURTHER QUESTIONS ABOUT HOW TO USE FASTMARKETS PLATFORM, CONTACT OUR CUSTOMER SUCCESS TEAMS OR FOR ACCESS/ORDER QUERIES, OUR CLIENT SERVICES TEAM:

Europe, Middle East and Africa: +44 20 3855 5581

Asia: +65 3163 3458

Americas: +1 708 329 2641

Customer Success Email: <u>customersuccess@fastmarkets.com</u>

Client Services Email: client.services@fastmarkets.com

For more information on Fastmarkets' products and services, please use the following links:

Pricing data: https://www.fastmarkets.com/what-we-do/pricing-data

Pricing notices: https://www.fastmarkets.com/about-us/methodology/pricing-notices

Methodology: https://www.fastmarkets.com/about-us/methodology

Data Licensing: https://www.fastmarkets.com/solutions/data-licensing